Getting Started with Kahoot!

5,506

a^{8 of 12}

PIN:873927

New to Kahoot!? You'll be making and playing awesome learning games in no time - just follow the step-by-step instructions in this guide.

You'll learn how to discover and play games created by others, duplicate and edit public games, and even create your own kahoots.

Once you're feeling comfortable with the basics, turn to the <u>Kahoot!</u> <u>Guide to Making and Playing Learning Games</u>, where you'll learn the most powerful ways to play.

PIN: 873927

4,206

J_{ames}

Q8 of 12

First, what is Kahoot!?

Kahoot! is a free game-based learning platform used by millions of people around the world every day to discover, create, play and share learning games.

Kahoot! can be used for any subject, any age, and with any device - and players don't even need to register for an account.

Our platform is designed to make learning fun but it's not just for the classroom.

There are over 25 million people using Kahoot! every month in hundreds of different settings, from classrooms to business meetings to charity fundraisers, awards ceremonies and events. We've even seen Kahoot! played at a wedding! One of the things that makes Kahoot! so unique is that it's a platform where *you* decide on the content, the imagery and how the game is played. You can either choose one of the 8.5+ million free public games and adapt it for your own learners, or create something of your very own from scratch.

That's right, Kahoot! is all about coming together and making learning awesome. Whether you come together to learn about quadratic equations, digital strategy or about each other is up to you.

How to play your first kahoot

Kahoots are best played in a group setting, like a classroom or a conference room – or even with family in the living room.

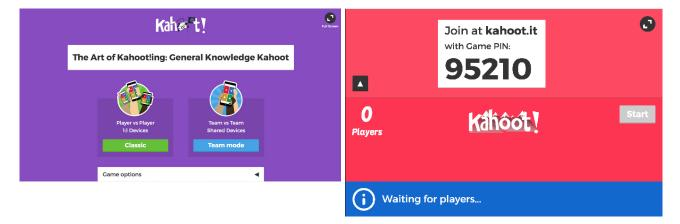
Games are displayed on a shared screen - for example a smart TV, a laptop or an interactive whiteboard. You can also use screen sharing tools like Appear.In, Skype or Google Hangouts to include players from other classes or other parts of the world.

Players join in using their own device – whether that is a smartphone, iPad, Kano, laptop, or desktop doesn't matter, as long as they have a browser and good internet connection.

Step 1. Find a game to play 00 16 Either choose one of the millions of publicly available kahoots, or one that's been shared with you, or one you Players don't need created yourself. Click "Play". an account to play Kahoot! Featured (D All Most popular Tranding near you ★ Top Kahoot!'ers _III Trending Q Title, subject, tag or username All audiences All Kahoots! Search Beat these #WinterGames Play What is Ghost Mode? stars in Ghost Mode! More actions -SHS Year 7-9 World Book Day Quiz BOOK 🖋 Edit 🙆 Duplicate 谊 Delete Play 🕨 Favourite ★ Share@ by joseph_98 1 week ago nāν ? Quiz 20 guestions & Public World Book Day 2016 BOOK 🖋 Edit 🙆 Duplicate 📋 Delete Play > Favourite ★ Share(C DAY by MissAmbler 2 days ado Showing quizzes in: All languages ÷ New Kahooti Prev Next

Step 2. Launch the game so players can join

Change the **Game Options** if you like, and then click **Classic** to play with one device per person, or **Team Mode** to play with one device per team.

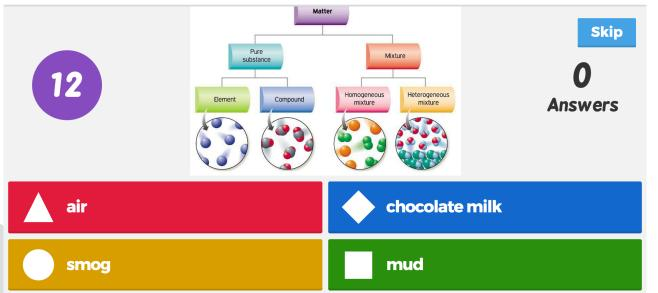


A unique Game PIN will be displayed at the top of the screen. Players go to **kahoot.it** and enter the Game PIN, then enter their nickname.

Step 3. Play the kahoot

Click **"Start**" once you can see all the players' nicknames on the "lobby" or waiting screen. During gameplay you can use the space bar or your mouse to go to the next question.

Which of the following is an example of a homogeneous mixture?



At the end of the game, click **Feedback and Results**, and then **Final Results** to save and download the scores, favorite, play again, or play in Ghost Mode.

How to make your first kahoot

Step 1. Log in and click Quiz, Discussion or Survey

Log in to <u>create.kahoot.it</u> and click Quiz, Discussion or Survey to create a fun learning game in minutes, made from a series of multiple choice questions.



Step 2. Add a description, tags and cover image

Adding a good description helps you define learning objectives for the game and keep it focused. Using descriptive **#tags** will ensure other people can find it easily. A great cover image helps the kahoot stand out and attract more players.

Title (required)	Cover ir	mage		
	95			
Description (required)		Add image		
A #math #blindkahoot t	0	•		
introduce the basics of				
#algebra to #grade8		or drag & drop	•	
	You can 3264px	upload a JPG, PNG or GIF (max. : by 3264px and 5MB)	size	
Use these free ima #WinterCames Visible to	ges and videos of n your kahoot! anguage	View images	K.	
Everyone 🗸	English	V Please select	T	

Step 3. Create the learning game by adding questions, answers and imagery

Follow the instructions on-screen to add questions, answers, images and video clips. You can also fine-tune the kahoot using different timer and points settings or setting multiple correct answers.

	uncertice (
Question (required) Which wintery term is derived from the Latin words for " <i>sun</i> "	Media
and "stopped/stationary"? Time limit Award points 5 sec YES	
	Performance Replace Replace You can upload a JPG, PNG or CIF (max. size 3264px by 3264px and 5MB)
Use these free images and #WinterCames in your i	Answer 2 (required)
equinox	solstice

More about creating your own kahoots:


How to use the Kahoot Creator

5 ways to make a kahoot awesome

Made an awesome kahoot? Here's how to attract players

Need a hand?

Get in touch any time - whether you need a hand, have stories or resources to share, want to challenge the K!rew to a game you've created or just want to say hello.



Support and FAQ:

FAQ (currently being updated)

Kahoot! Support, Knowledgebase and Suggestions



@KahootSupport



Facebook Community (quick help from other Kahoot!'ers)

Ready for more?

Once you've got the basics, it's time to truly master the art of Kahoot!'ing.

We'll take you through powerful ways to play, like Ghost Mode, Connected Kahoot!'ing, Learners to Leaders and using Kahoot! to introduce brand new subjects.

Download the Kahoot! Guide to Creating & Playing Learning Games.